#### Introduction

Now there are many methods online to make money from; cc top up, ach, bill pay ,direct deposit, wire, shopwitscrip and others but one disadvantage about some of these methods is that, once the client owner becomes greedy, he can quickly block you and enjoy the money Alone  $\odot$ .

That why when I need money urgently I prefer buying bitcoins with my bank logs, so once it is ready, I quickly transfer the btc to my coinbase or blockchain wallet and do whatever I want with it.

I started cashing out with this method in 2023 and it still active, hasn't casted yet so let start the process and make some big boy money.

# HOW TO BUY \$15K BTC IN 2 DAYS WITH A BANK LOG METHOD


- 1. First get your CoinZoom account and make sure it verified. You can buy verified coinzoom account on https:BLCKLGS.io/
- 2. Coinzoom has a Mobile version (App) and a PC version, so to make it easier for y'all, I will demonstrate how to load it via app and PC.

Now we are going to load this btc account via direct deposit method and all we need is the ACCOUNT NUMBER & ROUTINE NUMBER of the coinzoom account we are using, you can ask the client to give you that, or you just log onto the coinzoom account and get that yourself.

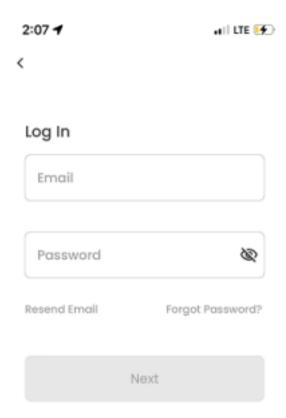
Follow the processes below to know how it done

#### HOW TO BUY \$15K BTC IN 2 DAYS WITH A BANK LOG

How To Load The Coinzoom Account Using Coinzoom App On Mobile.



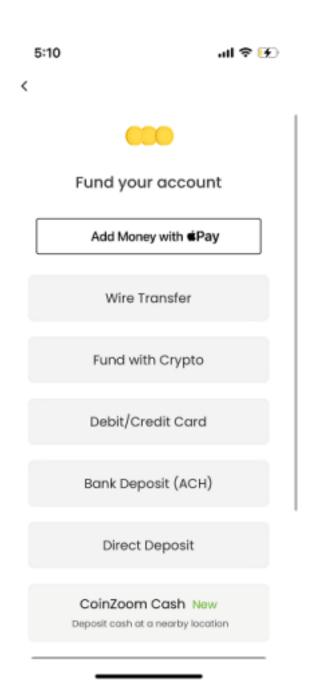
4. Input the logins.



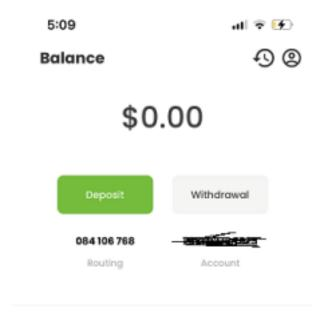
5. This how the coinzoom looks on Mobile. Make sure account is verified (verification means uploading ID to verify account).



6. Click on "WALLET". Since we going to load via Direct Deposit, choose that option.



7. This is the Direct Deposit information of the account. Write it down somewhere since that all is needed to send money into the account.





Now for those who want to use their PC to do the work, read below;

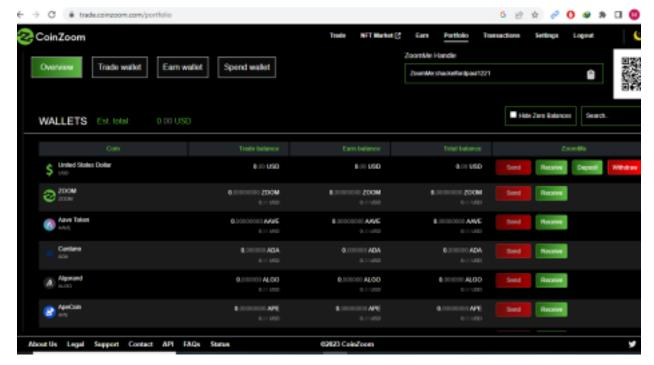
# HOW TO BUY \$15K BTC IN 2 DAYS WITH A BANK LOG

**How To Load Via PC** 

8. This is how coinzoom account looks on computer



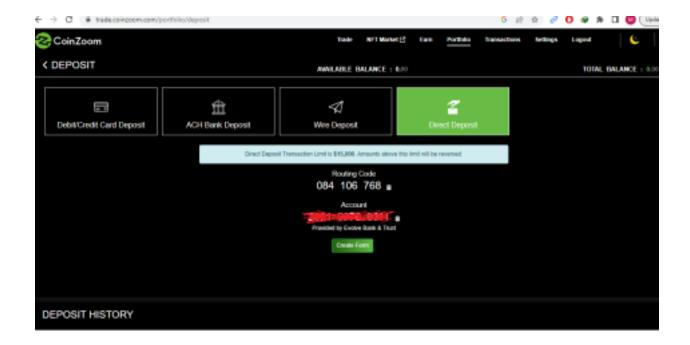
Click on PORTFOLIO. It is found on the top menu.
Now the trick here is that you will transfer money from the hacked bank log into the United states dollar (USD), once the money reflects, then move all that into btc,



**CLICK ON DEPOSIT.** 

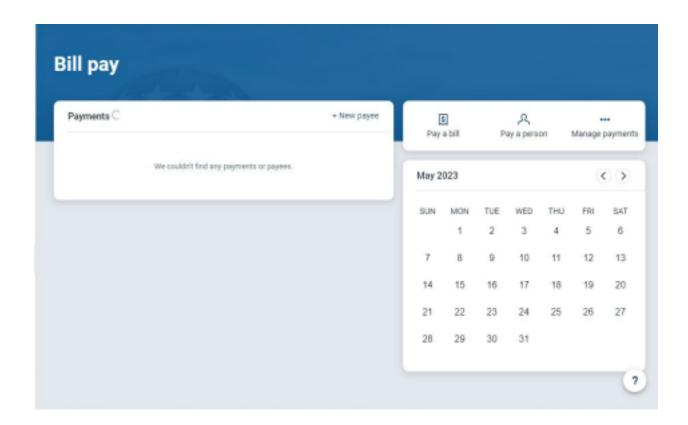
#### HOW TO BUY \$15K BTC IN 2 DAYS WITH A BANK LOG

10. Now that we have the account number and routine number, let head to the hacked bank login and schedule the \$15k direct deposit transfer.



#### **LOG**

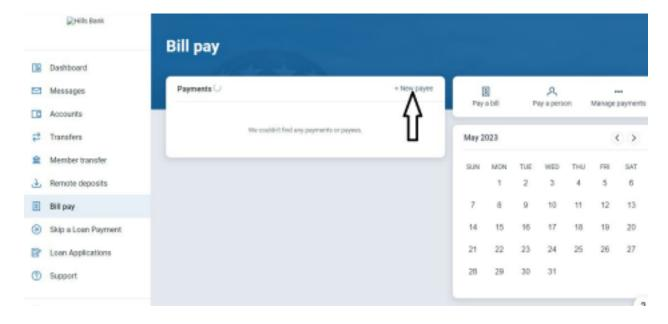
11. Buy a hacked bank login with balance, especially one which does direct deposit and click on "BILL PAY". we recommend Americas Cu. You can buy on BLCKLGS.io



12. Click on Add New Payee.

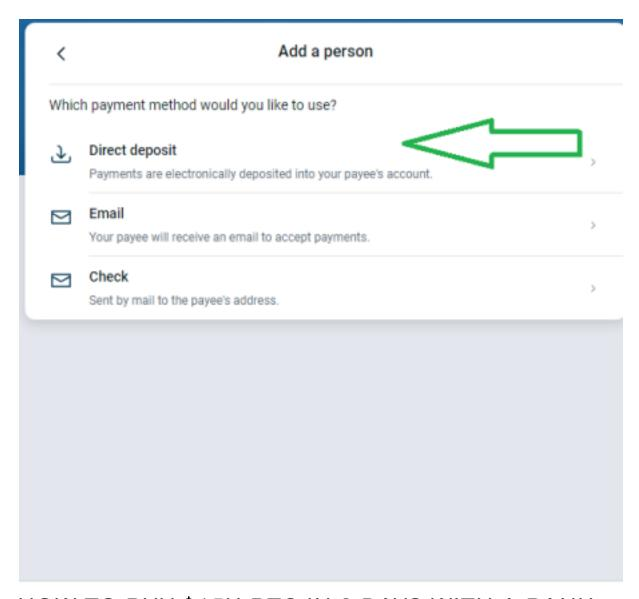
We are about to add the coinzoom info so we can send payment to it.

Payment can only be sent to an info in payee list.

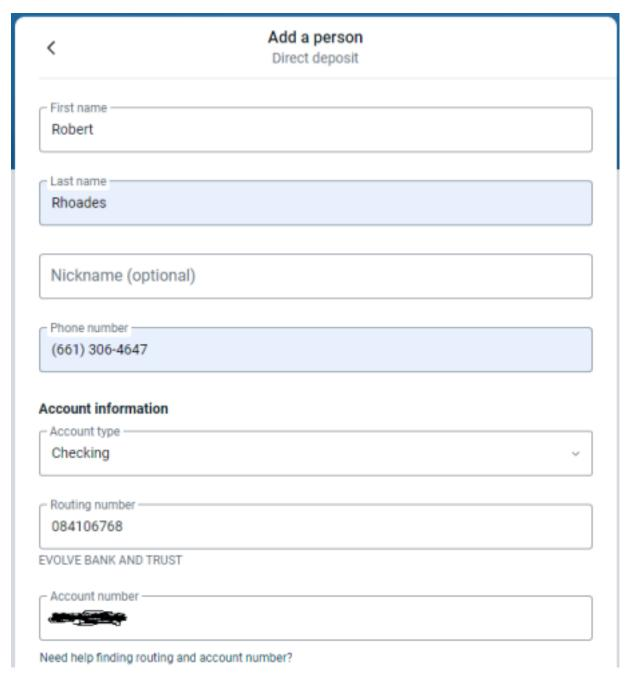




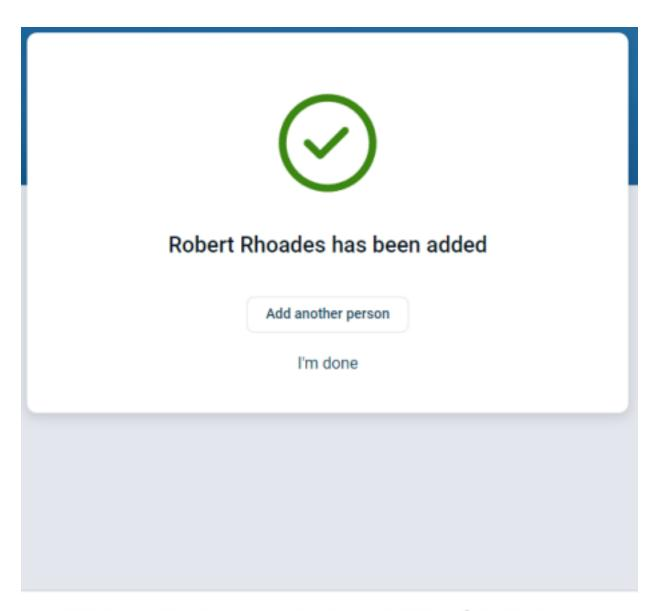
13. Click on Direct Deposit.



14. Fill in the information, the name and phone number isn't necessary, the most important part is the Account number and Routing number of the coinzoom.



15. Payee added.



© 2023 Americas CU · Privacy policy · Federally Insured by NCUA · 🖆 Equal Housing Lender

#### HOW TO BUY \$15K BTC IN 2 DAYS WITH A BANK LOG

Next step is to make the payment; this tutorial has already covered 16 pages so will post the continuation as Part 2 so it doesn't become too boring.